

Contact person RISE Nina Talbrant Safety +46 10 516 53 82 nina.talbrant@ri.se Date 2017-06-13

Reference 7P03612-1

Page 1 (3) SP Investigation

Tarmetec Ltd Ringtee 6 EE-510 13 Tartu Estland

Review of lamp holder attachment according to TSFS 2017:10

(15 appendices)

Summary

Review of lamp holders according to the requirements in Swedish Transport Agency's regulation TSFS 2017:10 Appendix 1, Section 49 – Projection of parts on external surface of cab and with reference to directive 92/114/EC and ECE Regulation 61. The review shows no deviation from the above mentioned requirements.

1. Assignment

Review of lamp holders for motor vehicles class N_2 and N_3 (truck over 3.5 tons) according to TSFS 2017:10 Appendix 1, Section 49 – Projection of parts on external surface of cab.

Client: Tarmetec Ltd in Tartu, Estonia.

2. Product

The lamp holders are of two types, with and without LED markers. The products are meant for mounting on motor vehicles with a weight over 3.5 tons, product numbers and vehicle models according to table 1 below.

Material: Diameter 60 mm tube made of AISI 304 stainless steel Manufacturer: Tarmetec Ltd, Tartu, Estonia

Drawings and mounting instructions are presented in appendices 1-15.

Product number	Drawing	Mounting instruction	Vehicle Model	Appendix No.
854490	MTRI29-Add11	8544908	MAN TGX 2013	1 and 7
854491	MTR129-Aud11	8344908	MAN IGA 2015	i and /
888590	MTD120 A 115	9,222709	Demostly Transis	2 1 9
888591	MTRI29-Add5	8622708	Renault T serie	2 and 8
864381	MTRI29-Add1	8643818	Scania R serie 2009-2016	3 and 9

Table 1

RISE Research Institutes of Sweden AB

Postal address Box 857 SE-501 15 BORÅS Sweden Office location Brinellgatan 4 SE-504 62 BORÅS

Phone / Fax / E-mail +46 10 516 50 00 +46 33 13 55 02 info@ri.se This document may not be reproduced other than in full, except with the prior written approval of RISE.

Page 2 (3)



Product number	Drawing	Mounting instruction	Vehicle Model	Appendix No.	
864510	MTRI29-Add5	8645108	Scania R/S serie 2016-	2 and 10	
888590		9696509	Volvo FM 14-	4 and 11	
888591	MTRI29-Add5.a	8686508	V 01V0 FM 14-	4 and 11	
888590		9695009	Value EIL 2012	2 and 12	
888591	MTRI29-Add5	8685908	Volvo FH 2013-	2 and 12	
888594		9696409	Value EIL 2012	5 and 12	
888595	MTRI29-Add7	8686498	Volvo FH 2013-	5 and 13	
888594		9696519		5 1 1 4	
888595	MTRI29-Add7	8686518	Volvo FM 14-	5 and 14	
864513	MTRI29-Add6	8645128	Scania R/S 16-	6 and 15	

3. Method

Review of the geometry and radius of the products according to TSFS 2017:10 section 49; which refers to directive 92/114/EEC and ECE Regulation 61, see below.

Consideration has also been taken with aspects of EC Regulation No.661/2009, Chapter II, article 4 paragraph 3 and article 5, paragraphs 1 and 2f.

Method	Valid for product
Directive 92/114/EC, section 3.2 and 3.3 – General requirements ECE Regulation 61, section 5 – General requirements	Lamp holder 854490 Lamp holder 854491 Lamp holder 888590 Lamp holder 888591 Lamp holder 864381 Lamp holder 864510 Lamp holder 888594 Lamp holder 888595 Lamp holder 864513
Directive 92/114/EC, section 4.1 – Ornaments ECE Regulation 61, section 6.1 – Ornaments	Lamp holder 854491 ^{*)} Lamp holder 888591 ^{*)} Lamp holder 888595 ^{*)}
Directive 92/114/EC, section 4.2 – Headlamp visors and rims ECE Regulation 61, section 6.2 – Headlamp visors and rims	Lamp holder 854490 Lamp holder 854491 Lamp holder 888590 Lamp holder 864381 Lamp holder 864510 Lamp holder 888594 Lamp holder 888595 Lamp holder 864513





Method	Valid for product
Directive 92/114/EC, section 4.5 – Protective devices (bumpers) ECE Regulation 61, section 6.5 – Protective devices (bumpers)	Lamp holder 854490 Lamp holder 854491 Lamp holder 888590 Lamp holder 888591 Lamp holder 864381 Lamp holder 864510 Lamp holder 888594 Lamp holder 888595 Lamp holder 864513

*) The LED markers in front of lamp holder are considered as ornaments.

4. Assessment

According to our review the above mentioned types of lamp holders for mounting on motor vehicles with weight over 3.5 tons do not deviate from the requirements in TSFS 2017:10 Appendix 1, Section 49 – Projection of parts on external surface of cab.

This assessment is valid provided that the lamp holders project less than 30 mm from the external transparent surface of the headlamp.

This assessment shall be attached to the client's confirmation that shall follow each delivery of the product.

RISE Research Institutes of Sweden AB

Safety - Mechanics Research

Performed by

Examined by

Nina Talbrant

Klas-Gustaf Andersson

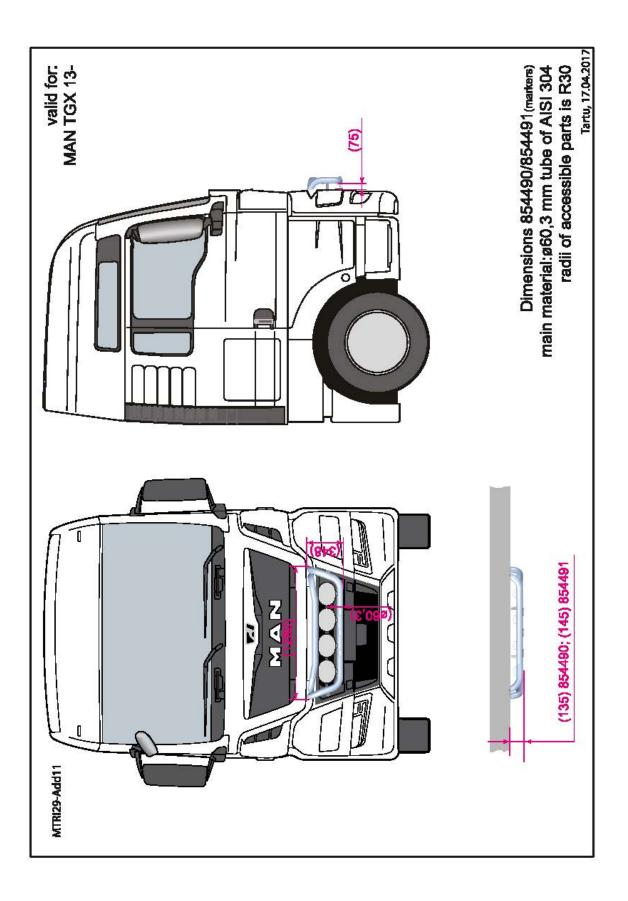
Appendices

Appendix 1 – Drawing MTRI29-Add11 dated 2017-04-17 Appendix 2 – Drawing MTRI29-Add5 dated 2017-04-17 Appendix 3 – Drawing MTRI29-Add1 dated 2017-04-17 Appendix 4 – Drawing MTRI29-Add5.a dated 2017-04-17 Appendix 5 – Drawing MTRI29-Add7 dated 2107-04-17 Appendix 6 – Drawing MTRI29-Add6 dated 2017-04-17 Appendix 7 – Mounting instruction 8544908 dated 2013-10-25 Appendix 8 – Mounting instruction 8622708 dated 2014-03-017 Appendix 9 – Mounting instruction 8645108 dated 2016-11-15 Appendix 10 – Mounting instruction 8686508 dated 2016-02-05 Appendix 12 – Mounting instruction 8685908 dated 2016-03-13 Appendix 13 – Mounting instruction 8686518 dated 2017-06-12 Appendix 14 – Mounting instruction 8645128 dated 2017-01-20

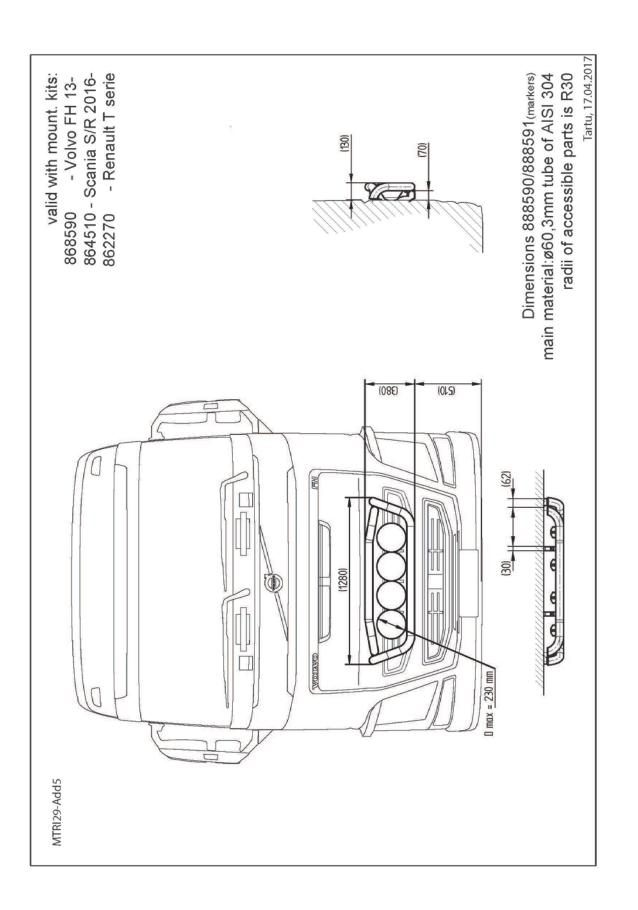
Reference 7P03612-1









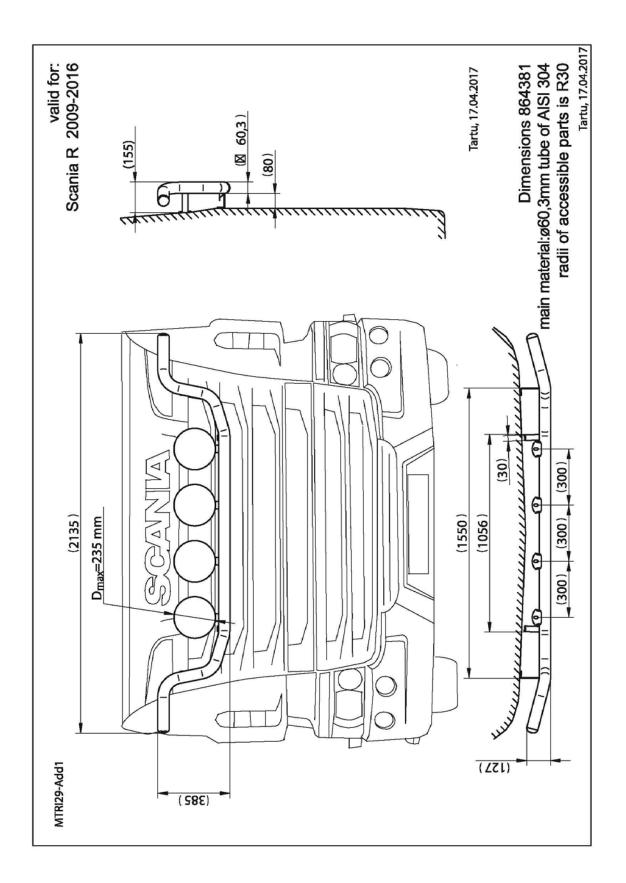


Reference

7P03612-1



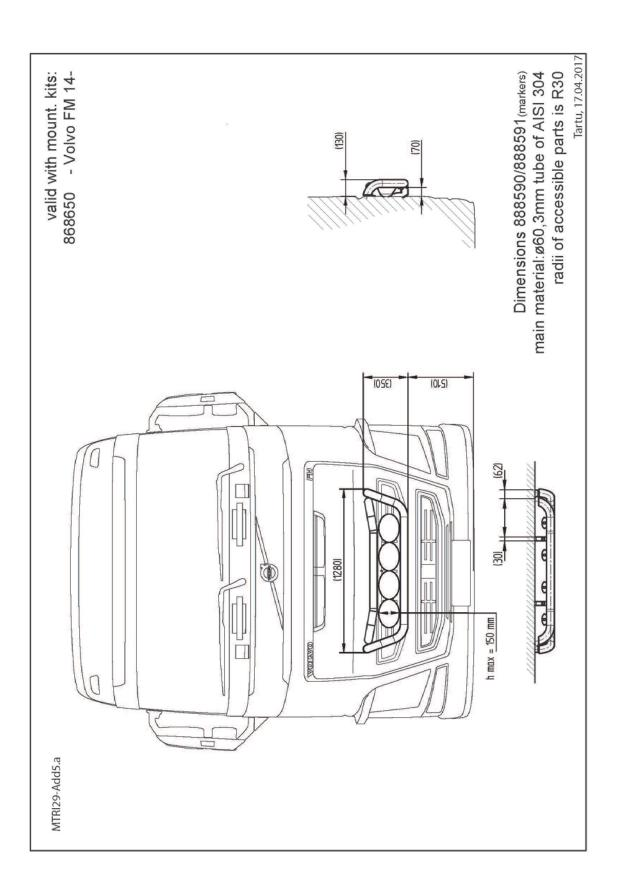




Reference 7P03612-1

Appendix 4



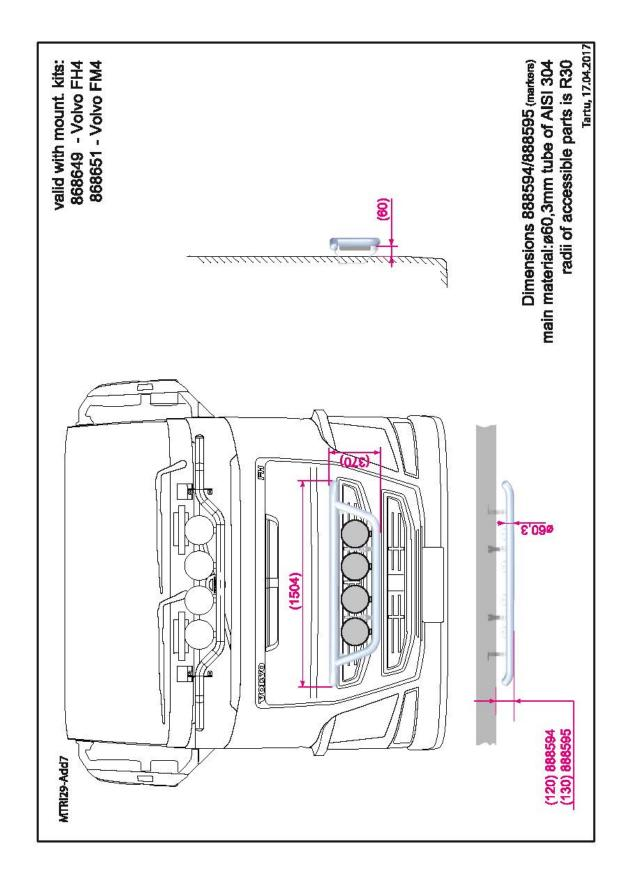






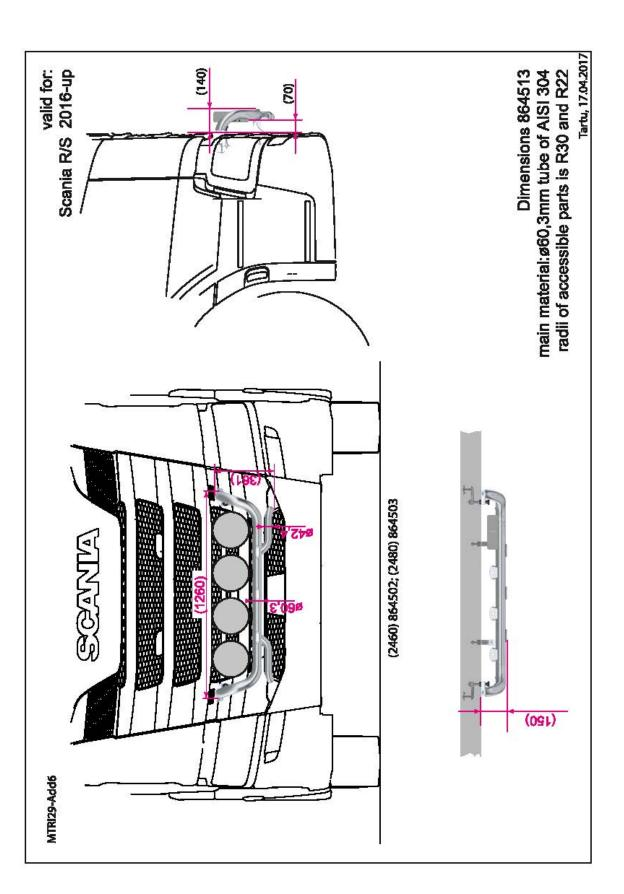
Reference 7P03612-1 Page 1 (1)

Appendix 5



Appendix 6





Date 2017-06-13

Reference 7P03612-1 Page 1 (4)

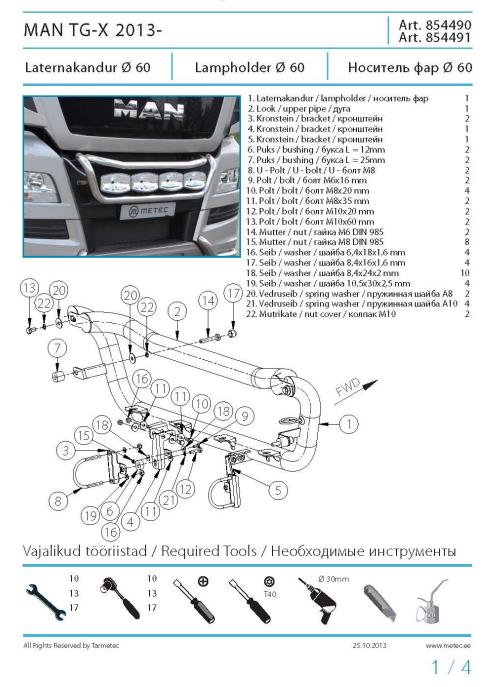


Appendix 7





Montaažiskeem / Mounting Instructions / Монтажная схема



Page 2 (4)



Appendix 7

Montaažiskeem / Mounting Instructions / Монтажная схема

MAN TG-X 2013-	Art. 85449 Art. 85449	

Laternakandur Ø 60

Lampholder Ø 60

Носитель фар Ø 60

Paigaldamine / Instructions / Инструкция установки



Pilt 1 / Pic. 1 / Рис. 1



Pilt 3 / Pic. 3 / Рис. 3



Pilt 5 / Pic. 5 / Рис. 5


All Rights Reserved by Tarmetec



Pilt 2 / Pic. 2 / Рис. 2



Pilt 4 / Pic. 4 / Рис. 4



Pilt 6 / Pic. 6 / Рис. 6

25.10.2013



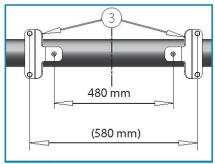
Page 3 (4)



Appendix 7

Montaažiskeem / Mounting Instructions / Монтажная схема

MAN TG-X 2013-		Art. 854490 Art. 854491
Laternakandur Ø 60	Lampholder Ø 60	Носитель фар Ø 60



Pilt 7 / Pic. 7 / Рис. 7




Pilt 9 / Pic. 9 / Рис. 9

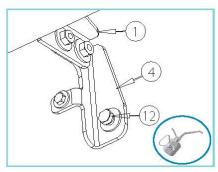


Pilt 11 / Pic. 11 / Рис. 11

All Rights Reserved by Tarmetec



Pilt 8 / Pic. 8 / Рис. 8



Pilt 10 / Pic. 10 / Рис. 10



Pilt 12 / Pic. 12 / Рис. 12

25.10.2013 www.metecee 3 / 4

Page 4(4)



Appendix 7

Montaažiskeem / Mounting Instructions / Монтажная схема

MAN TG-X 2013-		Art. 854490 Art. 854491
Laternakandur Ø 60	Lampholder Ø 60	Носитель фар Ø 60

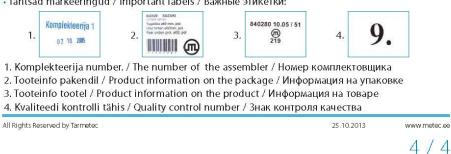


Pilt 13 / Pic. 13 / Рис. 13

Pilt 14 / Ріс. 14 / Рис. 14

Toote andmed / Data of the product / Данные о товаре

- Mőődud / Measures / Размеры: 150х360х1290 mm.
- Kaal / Weight / Macca: 12,3 kg.
- Paigaldusaeg / Time of mounting / Время установки: 40 min.
- Tähtsad markeeringud / Important labels / Важные этикетки:



Date 2017-06-13



Reference 7P03612-1 Page 1 (3)

Appendix 8





Montaažiskeem / Mounting Instructions / Монтажная схема

Renault T		Art. 862270 Art. 888590 Art. 888591
Montaažikomplekt	Mounting kit	Монтажный комплект
	2. Kronstein / b 3. Kronstein / b 4. Polt / bolt / 6 5. Polt / bolt / 6 6. Mutter / nut 7. Seib / washe 8. Seib / washe	гасеt / кронштейн 1 гасеt / кронштейн 1 тасеt / кронштейн 2 іолт M8x25 mm 6 іолт M10x30 mm 2 / гайка M8 DIN 985 6 r / шайба 8,4x24x2 mm 12 r / шайба 8,4x24x2 mm 2 pring washer / пружинная шайба A10 2
M8-16Nm M10-50Nm Vajalikud tooriistad / H	A Contract of the second secon	БХОДИМЫЕ ИНСТРУМЕНТЫ
All Rights Reserved by Tarmetec		07.03.2014 www.metec.ee
		1/3

Page 2 (3)



Appendix 8

Montaažiskeem / Mounting Instructions / Монтажная схема

Renault T

Montaažikomplekt

Mounting kit

Монтажный комплект

Art. 862270 Art. 888590 Art. 888591

Paigaldamine / Instructions / Инструкция установки




Pilt 1 / Pic. 1 / Рис. 1



Pilt 2 / Pic. 2 / Рис. 2



Pilt 3 / Pic. 3 / Рис. 3



Pilt 5 / Pic. 5 / Рис. 5

All Rights Reserved by Tarmetec



Pilt 4 / Pic. 4 / Рис. 4



Pilt 6 / Pic. 6 / Рис. 6

07.03.2014

^{www.metec.ee} 2 / 3

Page 3 (3)



Appendix 8

Montaažiskeem / Mounting Instructions / Монтажная схема

Renault T

Montaažikomplekt

Mounting kit

Монтажный комплект

Art. 862270 Art. 888590 Art. 888591



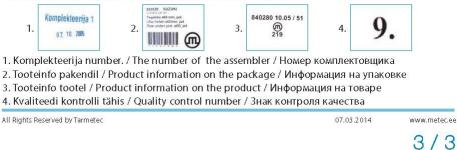
Pilt 7 / Pic. 7 / Рис. 7



Pilt 8 / Pic. 8 / Рис. 8

Toote andmed / Data of the product / Данные о товаре

- Mõõdud / Measures / Размеры: 862270- 200x100x100 mm.
- Kaal / Weight / Macca: 862270- 1,2 kg.
- Paigaldusaeg / Time of mounting / Время установки: 40 min.
- Tähtsad markeeringud / Important labels / Важные этикетки:



Date 2017-06-13

Reference 7P03612-1 Page 1 (2)

RI. SE

Appendix 9





Montaažiskeem / Mounting Instructions / Монтажная схема



Page 2 (2)




Appendix 9

Montaažiskeem / Mounting Instructions / Монтажная схема

Scania R 2009-	Art. 864381	
Laternakandur Ø 60	Lampholder Ø 60	Носитель фар Ø 60

Paigaldamine / Instructions / Инструкция установки



Pilt 1 / Pic. 1 / Рис. 1

Pilt 2 / Pic. 2 / Рис. 2

- EST Märgi ja puuri vastavalt laternakandurile. Avad katta silikoniga. Paigalda laternakandur.
- ENG Mark and drill according to the lampholder. Cover the holes with silicone. Mount the lampholder,
- RUS Отметить и просверлить отверсти в соответствии с носителем фар. Отверстия покрыть силиконом. Установить носитель фар.

Toote andmed / Data of the product / Данные о товаре

- Mõõdud / Measures / Размеры: 164х385х2135 mm.
- Kaal / Weight / Macca: 7,3 kg.
- Paigaldusaeg / Time of mounting / Время установки: 60 min.
- Tähtsad markeeringud / Important labels / Важные этикетки:

1.	Komplekteerija 1 07. 10. 2005	2. statistics Sv2URI republic of mm, pol the resum of the resum of the mm, pol the resum of the resum of the resum of the resum the resum of the resum of th	3.	840280 10.05 / 51 (m) 219	4.).
2. Toote 3. Toote	info pakendil / P info tootel / Proc	er. / The number of the roduct information on duct information on the nis / Quality control nu	the pa e prod	ickage / Инфор uct / Информац	мация на упа ция на товаре	ковке
All Rights I	Reserved by Tarmetec				22.10.2010	www.metec.ee



7P03612-1

Reference

Page 1 (6)

Appendix 10






5 🛛 🛛 🛛 Е 5 Paigaldusjuhend | Mounting instructions | Инструкция по установке | Montageanleitung

Scania R&S 2016-

Art. 864510

Laternakanduri Tailor montaažikomplekt | Lamp holder Tailor, mounting kit | Носител фар Tailor, монтажный комплект | Scheinwerferbügel Tailor, Montagesatz



Reference 7P03612-1 Page 2 (6)

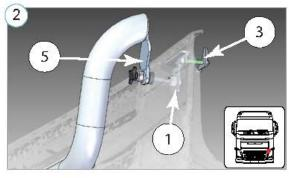



Appendix 10

Scania R&S 2016-


Laternakanduri Tailor montaažikomplekt | Lamp holder Tailor, mounting kit | Носител фар Tailor, монтажный комплект | Scheinwerferbügel Tailor, Montagesatz
















All Rights Reserved by Tarmetec | www.metec.ee



15.11.2016

Reference 7P03612-1 Page 3 (6)



Appendix 10

Scania R&S 2106-

Laternakanduri Tailor montaažikomplekt | Lamp holder Tailor, mounting kit | Носител фар Tailor, монтажный комплект | Scheinwerferbügel Tailor, Montagesatz






















15.11.2016

3/6

RISE Research Institutes of Sweden AB


Reference 7P03612-1 Page 4 (6)



Appendix 10

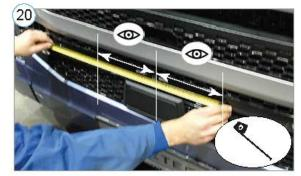
Scania R&S 2016-

Laternakanduri Tailor montaažikomplekt | Lamp holder Tailor, mounting kit | Носител фар Tailor, монтажный комплект | Scheinwerferbügel Tailor, Montagesatz


















15.11.2016

7P03612-1

Page 5 (6)





Appendix 10


Scania R&S 2016-

Laternakanduri Tailor montaažikomplekt | Lamp holder Tailor, mounting kit | Носител фар Tailor, монтажный комплект | Scheinwerferbügel Tailor, Montagesatz

Reference















Kui METEC toode ei vasta Teie ootustele või kui on tegemist toote ebapiisava kvaliteediga, siis pretensioonid esitada lehel www.metec.ee
 If the METEC product does not meet Your expectations or if it is a product of insufficient quality, then you can submit a claim at www.metec.ee
 Если METEC продукт не соответствует Вашим ожиданиям или это продукт недостаточного качества, то претензию предъявить можно на сайте www.metec.ee
 Wenn METEC Produkt nicht Ihren Erwartungen entspricht oder wenn es um Qualitätsmängel geht, dann bitte die Ansprüche auf Seite www.metec.ee

All Rights Reserved by Tarmetec | www.metec.ee

15.11.2016

Date 2017-06-13

RI. SE

Appendix 10

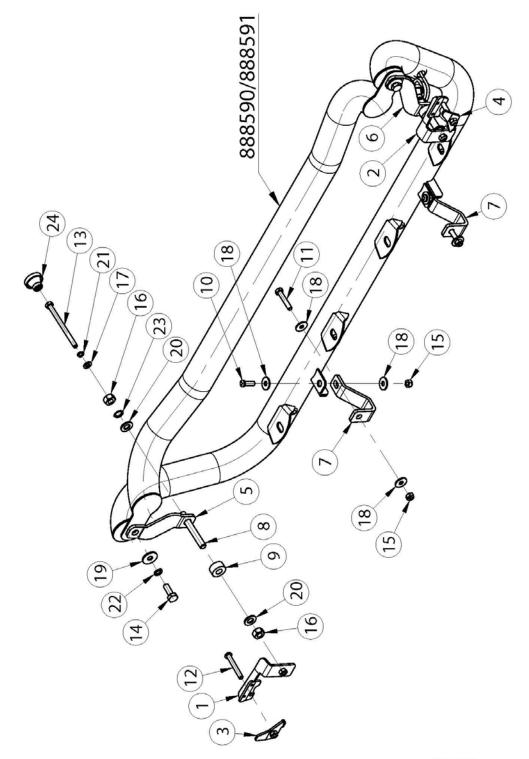
Scania R&S 2016-

Laternakanduri Tailor montaažikomplekt | Lamp holder Tailor, mounting kit | Носител фар Tailor, монтажный комплект | Scheinwerferbügel Tailor, Montagesatz

Reference

7P03612-1

Lisa /extra / приложение / Extra



15.11.2016

Date Reference 2017-06-13 7P03612-1

SE

Appendix 11

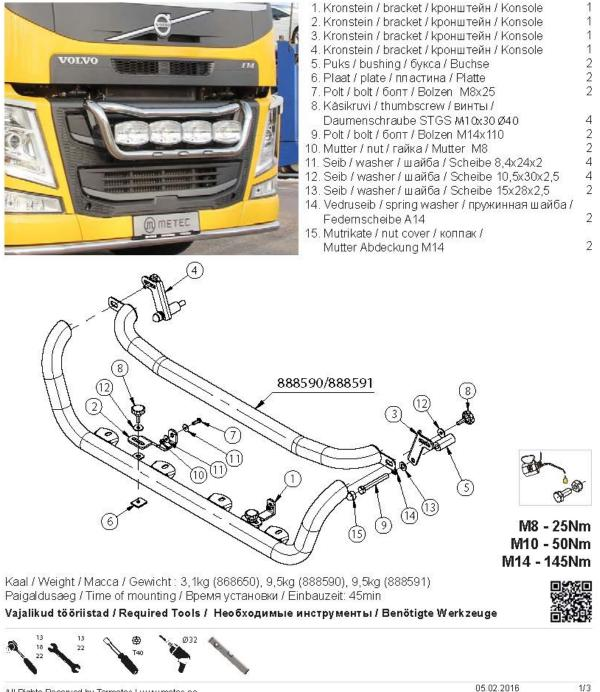




Volvo FM 14-

Art. 868650, 888590/888591

Montaažikomplekt laternakandurile TAILOR | Mounting kit for lampholder TAILOR | Монтажный комплект для носителя фар TAILOR | Montagesatz für Lampenbügel TAILOR



All Rights Reserved by Tarmetec | www.metec.ee

Page 1(3)



Date


Reference 2017-06-13 7P03612-1 Page 2 (3)



Appendix 11

Volvo FM 14-

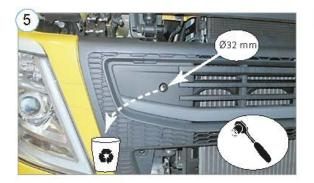
Montaažikomplekt laternakandurile TAILOR | Mounting kit for lampholder TAILOR | Монтажный комплект для носителя фар TAILOR | Montagesatz für Lampenbügel TAILOR














All Rights Reserved by Tarmetec | www.metec.ee







Reference 7P03612-1 Page 3 (3)





Appendix 11


Volvo FM 14-


Montaažikomplekt laternakandurile TAILOR | Mounting kit for lampholder TAILOR | Монтажный комплект для носителя фар TAILOR | Montagesatz für Lampenbügel TAILOR











Veoaasa paigaldamiseksava käsikruvid ja nihuta laternakandur paremale To install the hitch open hand screws and slide the headlamp to the right

Для установки прицепного устройство откройте ручные винты и сдвигайте носительфар на право

14

Um die Anhängekupplung offenen Hand Schrauben installieren und den Scheinwerferträger nach rechts schieben







Kui METEC toode ei vasta Teie ootustele või kui on tegemist toote ebapiis ava kvaliteediga, siis pretensioonid esitada lehel www.metec.ee
 If the METEC product does not meet Your expectations or if it is a product of insufficient quality, then you can submit a claim at www.metec.ee
 Если METEC продукт не соответствует Ваш им ож идания м или это продукт недостаточного качества, то претензию предъявить мож но на сайте www.metec.ee
 Wenn METEC Produkt nicht Ihren Erwartungen entspricht oder wenn es um Qualitätsmängel geht, dann bitte die Ansprüche auf Seite www.metec.ee

05.02.2016

All Rights Reserved by Tarmetec | www.metec.ee

Date 2017-06-13

Page 1 (4)

Appendix 12

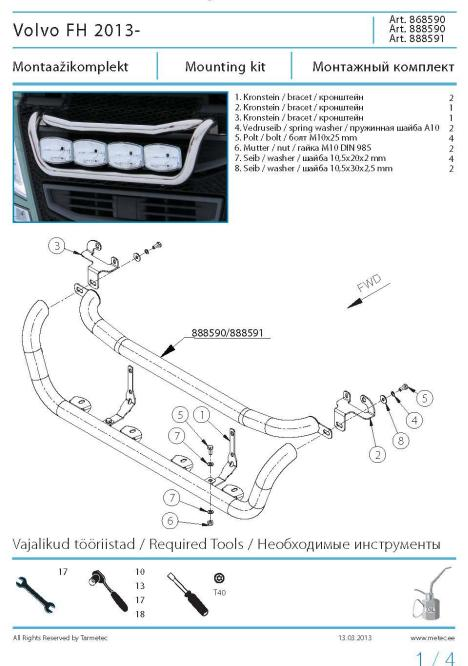




Montaažiskeem / Mounting Instructions / Монтажная схема

Reference

7P03612-1



Page 2 (4)



Appendix 12

Montaažiskeem / Mounting Instructions / Монтажная схема

Volvo FH 2013-

Montaažikomplekt

Mounting kit

Монтажный комплект

Art. 868590 Art. 888590 Art. 888591

Paigaldamine / Instructions / Инструкция установки



Pilt 1 / Pic. 1 / Рис. 1



Pilt 3 / Pic. 3 / Рис. 3



Pilt 5 / Pic. 5 / Рис. 5

All Rights Reserved by Tarmetec



Pilt 2 / Pic. 2 / Рис. 2



Pilt 4 / Pic. 4 / Рис. 4



Pilt 6 / Pic. 6 / Рис. 6

13.03.2013



Page 3 (4)



Appendix 12

Montaažiskeem / Mounting Instructions / Монтажная схема

Volvo	FH	2013-	
			2

Montaažikomplekt

Mounting kit

Монтажный комплект

Art. 868590 Art. 888590 Art. 888591

Paigaldamine / Instructions / Инструкция установки



Pilt 7 / Pic. 7 / Рис. 7



Pilt 9 / Pic. 9 / Рис. 9



Pilt 11 / Pic. 11 / Рис. 11

All Rights Reserved by Tarmetec



Pilt 8 / Pic. 8 / Рис. 8



Pilt 10/Pic. 10/Рис. 10



Pilt 12 / Pic. 12 / Рис. 12

13.03.2013 www.metec.ee

Page 4 (4)



Appendix 12

Montaažiskeem / Mounting Instructions / Монтажная схема

Volvo FH 2013-		Art. 868590 Art. 888590 Art. 888591
Montaažikomplekt	Mounting kit	Монтажный комплект



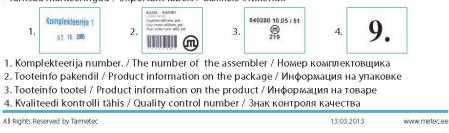
Pilt 13 / Pic. 13 / Рис. 13



Pilt 14 / Pic. 14 / Рис. 14

Toote andmed / Data of the product / Данные о товаре

- Mőődud / Measures / Размеры: 868590- 200х100х100.
- Kaal / Weight / Macca: 868590- 1,2 kg.
- Paigaldusaeg / Time of mounting / Время установки: 40 min.
- Tähtsad markeeringud / Important labels / Важные этикетки:



^{4/4}

KI. SE Date 2017-06-13


Reference 7P03612-1 Page 1 (3)

Appendix 13





Montaažiskeem / Mounting Instructions / Монтажная схема



RISE Research Institutes of Sweden AB

Page 2 (3)

Art. 868649

для носителей фар Ø 60



Appendix 13


Montaažiskeem / Mounting Instructions / Монтажная схема

Volvo FH 2013-			Art. 86864
Montaažikomplekt	Mounting kit for		ый комплект
laternakanduritele Ø 60	lampholders Ø 60		телей фар Ø (

Paigaldamine / Instructions / Инструкция установки



Pilt 1 / Pic. 1 / Рис. 1



Pilt 2 / Pic. 2 / Рис. 2



Pilt 3 / Pic. 3 / Рис. 3



Pilt 5 / Pic. 5 / Рис. 5

All Rights Reserved by Tarmetec



Pilt 4 / Pic. 4 / Рис. 4



12.06.2017

Pilt 6 / Pic. 6 / Рис. 6



Page 3 (3)



Appendix 13

Montaažiskeem / Mounting Instructions / Монтажная схема

Volvo FH 2013-		Art. 868649
Montaažikomplekt	Mounting kit for	Монтажный комплект
laternakanduritele Ø 60	lampholder Ø 60	для носителей фар Ø 60





Pilt 8 / Pic. 8 / Рис. 8

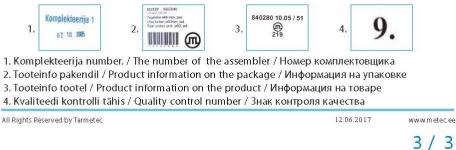


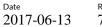


Pilt 10 / Pic. 10 / Рис. 10

Toote andmed / Data of the product / Данные о товаре

- Mõõdud / Measures / Размеры: 100x370x1505 mm.
- Kaal / Weight / Macca: 9,6kg (868594), 9,7kg (868595), 1,5kg (868649).
- Paigaldusaeg / Time of mounting / Время установки: 40 min.
- Tähtsad markeeringud / Important labels / Важные этикетки:





Reference 7P03612-1

Appendix 14

Page 1 (3)







Paigaldusjuhend | Mounting instructions | Инструкция по установке

Volvo FM 14-

Art. 868651, 888594/888595

Montaažikomplekt laternakandurile CLASSIC | Mounting kit for lampholder CLASSIC | Монтажный комплект для носителя фар CLASSIC

 1. Kronstein / bracket / kpoнштейн 2. Kronstein / bracket / kpoнштейн 3. Kronstein / bracket / kpoнштейн 3. Kronstein / bracket / kpoнштейн 4. Kronstein / bracket / kpoнштейн 5. Puks / bushing / букса 6. Polt / bolt / болт M8x25 7. Polt / bolt / болт M14x110 8. Mutter / nut / rайка M8 9. Seib / washer / шайба 8,4x24x2 10. Seib / washer / шайба 15x28x2,5 11. Vedruseib / spring washer / пружинная шайба A14 12. Mutrikate / nut cover / колпак M1 	2
Kaal / Weight / Macca: 2,2kg (868651), 9,6kg (888594), 9,7kg (888595) Рајдаldusaeg / Time of mounting / Еремя установки: 45min Vajalikud tööriistad / Required Tools / Необходимые инструменты	M8 - 25Nm M14 - 145Nm
All Rights Reserved by Tarmetec www.metec.ee	2.2015 1/3


Reference 7P03612-1 Page 2 (3)



Appendix 14

Volvo FM 14-


Montaažikomplekt laternakandurile CLASSIC | Mounting kit for lampholder CLASSIC | Монтажный комплект для носителя фар CLASSIC





















13.02.2015

2/3

RISE Research Institutes of Sweden AB




Reference 7P03612-1 Page 3 (3)





Appendix 14


Volvo FM 14-

Montaažikomplekt laternakandurile CLASSIC | Mounting kit for lampholder CLASSIC | Монтажный комплект для носителя фар CLASSIC











🔹 Kui METEC toode ei væsta Teie ootustele või kui on tegemist toote ebapiisava kvaliteediga, siis pretensioonid esitada lehel vuvuv.metec.ee

If the METEC product does not meet Your expectations or if it is a product of insufficient quality, then you can submit a claim at www.metec.ee
 Если METEC продукт не соответствует Вашим ожидания м или это продукт недостаточного качества, то претензию предъявить мож но на сайте www.metec.ee

All Rights Reserved by Tarmetec | www.metec.ee

13.02.2015

Date 2017-06-13 Reference 7P03612-1 Page 1 (7)








Paigaldusjuhend | Mounting instructions | Инструкция по установке | Montageanleitung 8645128

Appendix 15

Scania R&S 16-

Art. 864512, 864513 (LED)

Laternakandur SPIDER X | Lamp holder SPIDER X | Носител фар SPIDER X | Scheinwerferbügel SPIDER X



Reference 7P03612-1 Page 2 (7)

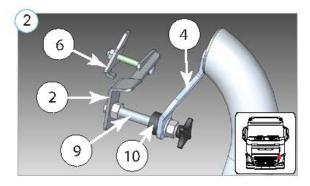



Appendix 15

Scania R&S 2016-


Laternakandur SPIDER X | Lamp holder SPIDER X | Носител фар SPIDER X | Scheinwerferbügel SPIDER X
















All Rights Reserved by Tarmetec | www.metec.ee



20.01.2017

Reference 7P03612-1 Page 3 (7)



Appendix 15

Scania R&S 2106-

Laternakandur SPIDER X | Lamp holder SPIDER X | Носител фар SPIDER X | Scheinwerferbügel SPIDER X




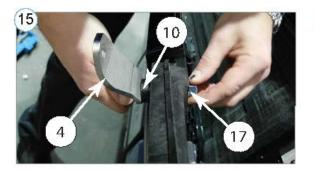















All Rights Reserved by Tarmetec | www.metec.ee

20.01.2017

3/6

RISE Research Institutes of Sweden AB


Reference 7P03612-1 Page 4 (7)




Appendix 15

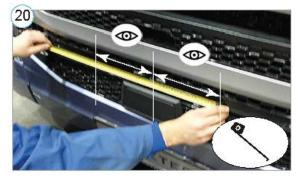
Scania R&S 2016-

Laternakandur SPIDER X | Lamp holder SPIDER X | Носител фар SPIDER X | Scheinwerferbügel SPIDER X

















All Rights Reserved by Tarmetec | www.metec.ee

20.01.2017

4/6

RISE Research Institutes of Sweden AB


Reference 7P03612-1 Page 5 (7)




Appendix 15

Scania R&S 2016-

Laternakandur SPIDER X | Lamp holder SPIDER X | Hocuten dap SPIDER X | Scheinwerferbügel SPIDER X















Kui METEC toode ei vasta Teie ootustele võikui on tegemist toote ebapisava kvaliteediga, siis pretensioonid esitada lehel имим.metec.ee
 If the METEC product does not meet Your expectations or if it is a product of insufficient quality, then you can submit a claim at имим.metec.ee
 Если METEC продукт не соответотвует Ваш им ож иданиям или это продукт недостаточного качества, то претензию предъя вить мож но на сайте имим.metec.ee
 Wenn METEC Produkt nicht Ihren Erwartungen entspricht oder wenn es um Qualitätsmängel geht, dann bitte die Ansprüche auf Seite имим.metec.ee

All Rights Reserved by Tarmetec | www.metec.ee

Date 2017-06-13

Reference 7P03612-1 Page 6 (7)

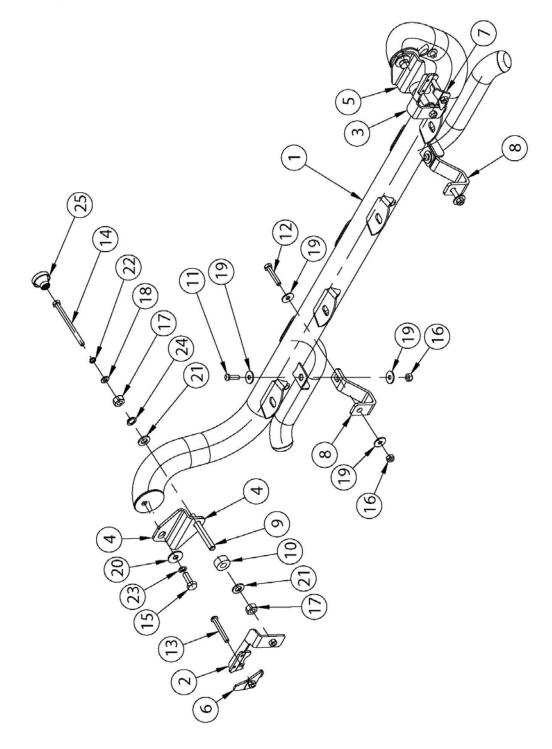


Appendix 15

Scania R&S 16-

Laternakandur SPIDER X | Lamp holder SPIDER X | Носител фар SPIDER X | Scheinwerferbügel SPIDER X

Lisa /extra / приложение / Extra



All Rights Reserved by Tarmetec | www.metec.ee



Appendix 15